Racing Series

S-Line SL4000



Table of Contents

Introduction	02
Highlight Features	
 Effortless Assembly 	03
Steel Frame	04
 Ultra Premium High Resiliency Foam 	05
• Elegant, Durable Exterior	06
Additional Features	
• Penta RS1 65mm/2.5" Caster	07
Soft Glide Wheels / Aluminum Alloy Foot	08
Gas Lift	09
Extra Accessories: Cushions	10
Adjustability	11
Product Dimensions	12
Specifications & Color Options	13
Web Content	14-16



Introduction

The Racing Series SL4000 gaming chair brings unparalleled levels of ergonomic support and adjustability. Crafted with high-density padding and a contoured backrest, it allows for longer and extremely comfortable gaming sessions





Highlight Features



Steel Frame

A sturdy and rigid steel frame support ensures long lasting durability, while keeping the chair secure, stable, and comfortable at all times.






Elegant, Durable Exterior

Made from premium quality PVC leather with stain resistant characteristics, the SL4000 has an extra dense foam padding that adds great support and comfort. The breathable open-cell structure limits heat being trapped.




Additional Features



Custom racing style caster coated with polyurethane (PU) for soft and smooth gliding on any surface. (color matching chair)

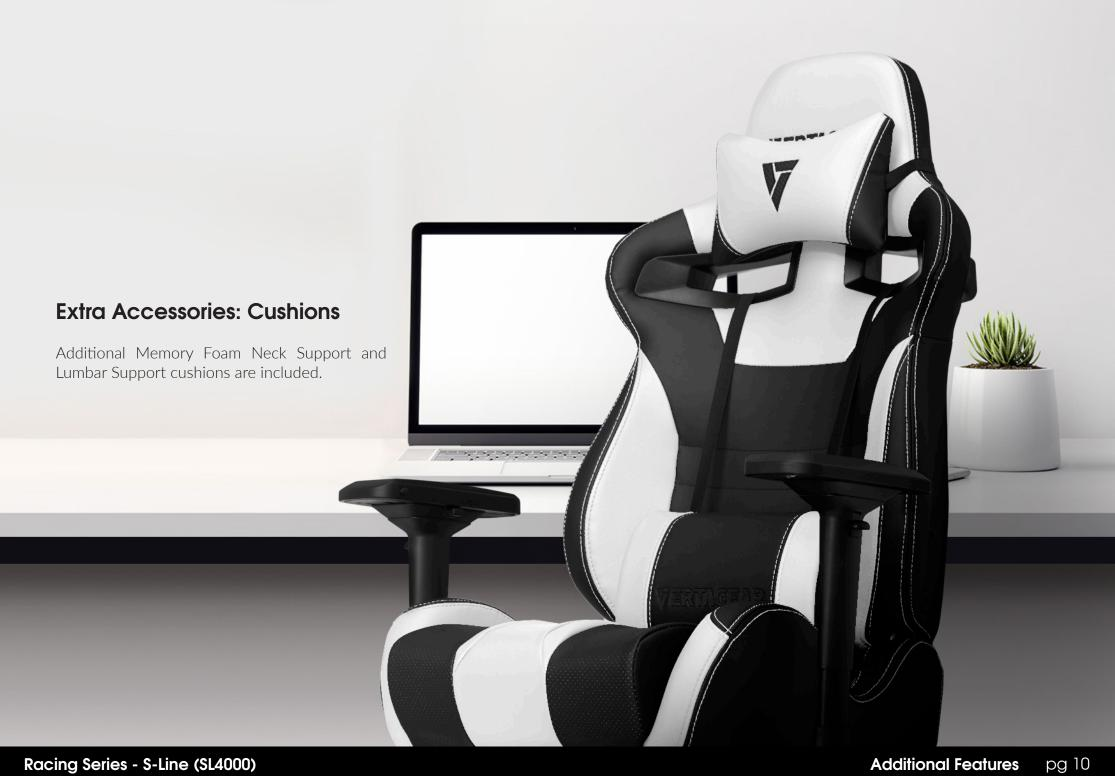




Gas Lift

The SL4000 is fitted with an industrial-quality Class-4 Gas Lift cylinders for extra durability and ease of use, while keeping your seat maintained at the proper height.





Adjustability


Adjustable Seat Height

The SL4000's seat and height adjustability ensures correct ergonomic posture and prevents stress to your back. Having good range of adjustability allows you to be at an optimum angle in relation to your desk, this reduces back and neck pains.



Adjustable Backrest

Features independent back angle option. An angle-adjustable backrest to help you adjust your sitting position throughout the course of your gaming experience (up to 140 degrees).



Adjustable Tilt with Locking System

Our adjustable tilt tension mechanism allows you to increase or decrease the tension by easily turning the knob to match your body weight. This allows you to rock comfortably, without heavy pushing, reducing muscle fatigue.



Adjustable 4D Armrests

4D customizable armrest provides a natural support of the arms with greater range of width and height adjustments. Benefits includes better blood flow and eliminates pain and injury to the wrist and arms.



Product Dimensions





Specifications & Color Options



VG-SL4000 CB

VG-SL4000 RD

VG-SL4000 GR

VG-SL4000 BL

VG-SL4000 WT

VG-SL4000 WBK VG-SL4000 WRD VG-SL4000 WGR VG-SL4000 WBL

Model: VG-SL4000

Colors: Black Edition-

Carbon Black / Red / Blue / Green / White

White Edition-

Black / Red / Blue / Green

Max Load: 150 kg / 330 lbs

Materials: Steel (frame), High Density Foam, PVC Leather,

Aluminum Alloy (base)

Package Dimension: 78 x 72 x 37.5 cm / 31 x 28 x 15 in Overall height (incl. base): 1200-1300 mm / 47.25-51.27 in

Backrest Width (shoulder): 525 mm / 20.7 in 520 mm / 20.5 in Backrest Width (lumbar): Seat Width: 520 mm / 20.5 in

Seat Depth: 445 mm / 17.5 in


Net Weight: 25 kg / 55 lbs

Gross Weight 28 kg / 62 lbs

Container: 134 pcs (20')

329 pcs (40'HQ)

Web Content







milles ahead."



"I fall into it, and never want to get out of it."

Vertagear S-Line SL4000 Racing Series Gaming Chair Rev. 2

The Racing Series SL4000 gaming chair brings unparalleled levels of ergonomic support and adjustability. Crafted with high-density padding and a contoured backrest, it allows for longer and extremely comfortable gaming sessions.

Highlight Features



Effortless Assembly

A patent pending "Slide-In" design mechanical structure that requires no more than one person to assemble.



Sturdy Steel Frame

Ensures long lasting durability, while keeping the chair secure, stable, and comfortable at all times.



Ultra Premium High Resiliency Foam

Our foam stands up to a density of 4lbs per cubic foot, compared to standard High Resiliency foam of only 2lbs, adding greater durability and comfort.

Additional Features




Penta RS1 65mm/2.5" Caster

Custom racing style caster coated with polyurethane (PU) for soft and smooth gliding on any surface. (color matching chair)



Reinforced 5-Star Base

The SL4000's 5-star base (made from aluminum alloy) keeps the chair solid, stable, and lightweight.



Extra Accessories: Cushions

Additional Memory Foam Neck Support and Lumbar Support cushions are included.

Adjustability



Adjustable Seat Height



Adjustable Backrest



Adjustable Tilt with Locking System



Adjustable 4D Armrests



SGS

EN1335

YERTAGEAR

Comfort. Design. Vertagear.

Vertagear brings inspired design and innovative features to gaming products. We want to enrich the lifestyle of gamers with products that are expressed through experiences and offer a greater appreciation of gaming products through our design.

VERTAGEAR

Comfort. Design. Vertagear.